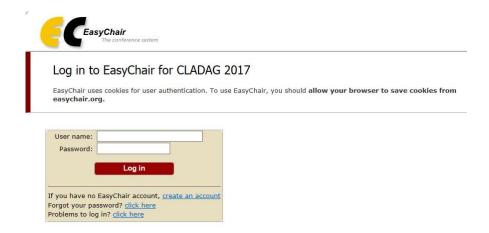
# EasyChair submission (Abstract and Paper)

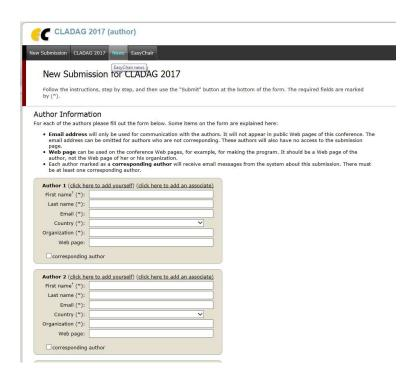
Go to the CLADAG 2017 conference submission system webpage on EasyChair: http://www.easychair.org/conferences/?conf=cladag2017.



## STEP1: Log in to conference system

- If you already have an EasyChair account then use your User name and Password to log in
- If you need to create an EasyChair account click on create an account/sign up for an Account.

#### STEP2: Click on new submission and enter the details of the authors.



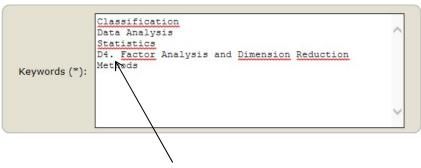
#### STEP3: Enter the Title and the abstract.

#### STEP4: Enter the keywords.

Enter 3 up to 5 keywords. In this phase of submission (and only here) add the conference theme and subthemes of your paper as the last keyword.

#### Keywords

Type a list of keywords (also known as key phrases or key terms), **one per line** to characterize your submission. You should specify at least three keywords.



### STEP5: Upload the short paper.

The paper must be in PDF format (file extension .pdf) according to the Cladag2017 template.

### STEP6: Submit the short paper by pressing the 'Submit' button.

Do not press the button twice: uploading may take time!